Check for updates



An Overview on Thermo-Elastic Properties of the Nanomaterial

Rama Nanad¹, Dr. Vipin Kumar²

Research Scholar, Department of Physics, OPJS University, Churu, Rajasthan, India ,
Department of Physics, OPJS University, Churu, Rajasthan, India

Abstract: The examination on the properties of nanostructured materials has shown an extraordinary exploration interest in the field of physical science, science, material science, biotechnology and so forth these materials have interesting physical, chemical, electronic, optical, and catalytic properties that are very unique in relation to their mass partners. Because of their extremely unmistakable properties, these materials display wide scope of utilizations in an assortment of fields including electronics, photonics, detecting and so on Nanostructured materials incorporate nanoparticles, nanowires, nanotubes, nanofilms, etc, of which carbon nanotubes have gotten profoundly famous. Then again, when graphene was found, it has made an excitation in different fields because of its extraordinary properties and applications.

Keywords: thermo-elastic properties, nanomaterial, nanostructured materials, physical science, chemistry, material science, biotechnology, physical properties, chemical properties, electronic properties

-----X

INTRODUCTION

Size-Dependent Effects in Properties of Nanostructured Materials

The critical properties of nanostructured materials are because of the two most significant size-subordinate effects. Initial one is identified with the enormous surface region to volume proportion and second one is the quantum size effects. Considering the way that nanoscale materials have enormous surface territory to volume proportion when contrasted with the mass, a more prominent measure of the surface molecules make an unmistakable commitment to the free energy with the encompassing iotas.

This outcomes in better catalysis, as a result of which huge changes in the thermodynamic properties like the dissolving point sorrow, firm energy, stage progress and so forth have been noticed. For a circle of breadth d, the surface to volume proportion goes as 6/d. Subsequently, the surface to volume proportion for a round molecule with a measurement of Iran is multiple times bigger than that with a width of 1pm. In the event of nanostructured materials more number of particles are required to be at the surface. The surface molecules have lower coordination number (CN) when contrasted with the inside particles as demonstrated in figure 1. These materials effectively liquefy at much lower temperature than the mass.

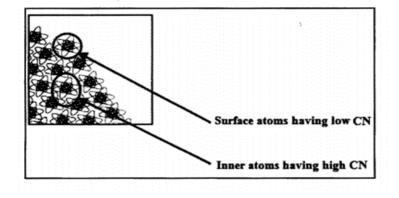


Figure 1: The pictorial demonstration of the coordination number of atoms on the surfaces as well as in the inner atoms.

Size-subordinate effects (SDE, for example the trademark size impact of grains, particles, stage considerations, pores, and so forth, on the properties of materials and substances) have been concentrated in physical science, science, and materials science for quite a while. It is sufficient to list the accompanying notable conditions of Laplace, Thomson (Kelvin), Gibbs-Ostwald, Tolman, J. Thomson, Hall-Petch, Nabarro-Herring, and Coble, which interface the hairlike pressing factor (P), soaked fume pressure (p), immersed dissolvability (C), surface energy of level surface (σ 0), conductivity (λ), hardness (H) and creep rate (' ϵ) correspondingly with the pore/incorporation range (r), thickness film (h) and grains/crystallites size (L)

Not just the liquefying marvels, scattering bend likewise clarifies the size dependent durable energy, which is practically equivalent to the size-subordinate dissolving behaviour. The part of molecules at the surface is called scattering, and it scales with the proportion of surface territory to volume, for example with the converse of the molecule sweep or distance across, and furthermore with Kl/I, where N is the all-out number of iotas. A similar connection additionally holds useful for chambers of range r and for flimsy movies of thickness t. The size-dependence of scattering bend for cubic molded molecule is appeared in figure .Thus all properties which rely upon the scattering of a molecule lead a direct relationship with the reverse of range or width, thickness of a slim movie or N1\3

Considering the extensive books, this audit is chiefly given to the SDE late examination in merged NM (papers essentially from 2001-2002), albeit a few outcomes for confined nano subjects will be likewise considered except for catalytic and organic properties. Besides, the far reaching issue on the SDE in mechanical properties will be additionally examined in restricted scale as applied distinctly to weak high-dissolving point compounds (see Section 4 beneath). It is essential to point that there are in any event five chief highlights of size effects in combined NM.

- The glasslike size decrease to the nanometer scale brings about a huge increment of the part of the interface imperfections like GB, triple intersections (TJ), and elastically misshaped layers; interfacial properties on a nanometer scale can be unique in relation to those of regular grain-course materials;
- The decreased crystallite size can be covered by trademark physical lengths like the mean free way

of transporters or the Frank-Read circle size for disengagements, etc.;

• Size effects in NM can have quantum nature if the crystallite size is commensurable with the De Broyle frequency where D is the Planck constant, m* is the electron effective mass, E is the electron energy.

In light of known upsides of m* and E, it is feasible to anticipate that the quantum size effects can be shown in metals just when the crystallite size is lower than ~ 1 nm. For semiconductors (particularly with limited hole zone, e.g., InSb) and semimetals (e.g., Bi) the IB esteem is altogether higher and can be of around 100 nm;- not at all like traditional grain-course materials, in NM there are numerous variables for concealing SDE like leftover burdens, pores, TJ and the presence of different deformities, reformist aggregation of between face isolations, non-harmony stage appearance, etc.

OBJECTIVES OF THE STUDY

- 1. To study on Size-Dependent Effects In Properties of Nanostructured Materials
- 2. To study on Volume Thermal Expansion Coefficient

THERMODYNAMIC PROPERTIES

Surface energy

The issue concerning surface energy is significant both for major sense and for some materials science and designing applications like the anticipation of stage graphs, the assessments of the break, processing, weakening, wetting, nucleation, coagulation, recrystallization attributes, etc. In this association, the noteworthy of surface energy change in nanometer span is of exceptional interest. Tolman's condition (4), for example the effect of the drop span on surface energy, has been broadly talked about (see, e.g.,). Excluding the subtleties of these estimations, which depend on various physical and chemical methodologies, let us to think about these outcomes overall. Being applied to confined nanocrystals under estimations , the revision g(r) to the regular $\sigma 0$ esteem fixed on the fine pressing factor (1) is depicted by the accompanying articulation

$$g(r) = \left[2\ln(2r) - 1 + \frac{1}{2} 4r^{2} \right]$$

/ $\left[2r^{2} - 2\ln(2r) - \frac{1}{8}r^{2} \right]$

For many nanocrystals this amendment is very small and comes into particular prominence (about 10%) only at $r < 5 \mbox{ nm}$

Melting point

It is notable for quite a while that little particles and flimsy movies are portrayed by the lower liquefying focuses (Tm) as contrasted and their partners in mass structure because of the molecule warm vibration plentifulness expansion in the surface layers. There are numerous connections reaching Tm and r for unsupported (supporting) metal (Au, Ag, Cu, Sn, and so on) bunches/nano particles just as h for slim movies (see, e.g.,). By and large, all proposed conditions have the type of $Tm \sim 1/r(h)$ type.

International Journal of Physical Education & Sports Sciences Vol. 16, Issue No. 1, January-2021, ISSN 2231-3745

Ongoing hypothetical and exploratory works will in general acquire more exact particulars: the size, shape, and stress effects on the Tm nanograins on a substrate; the job of fractal structure; the examination of SDE on account of circular nanoparticles, nanofilms, and nanowires ; the effect of change to indistinct state , dynamic investigation of the Cu film dissolving desperation , and so forth In this way the thought of size-subordinate strong energy brings about the Tm variety for round nanoparticle, nanowire, and Nano film of a material in the very trademark size as 3:2:1 that is affirmed by test esteems for In . The atomic dynamics re-enactment of the dissolving conduct for "model" Nano crystalline Ag has shown two trademark locales on the grain size decline. The first is above around 4 nm where the Tm esteems decline with grain size diminishing. The subsequent one (r < 4 nm) is a size-free locale where the Tm esteems nearly keep a consistent.

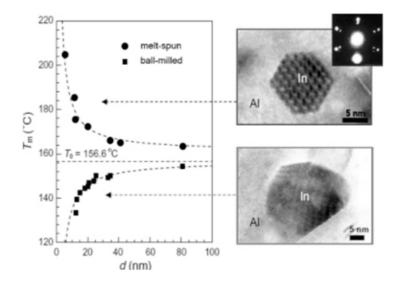


Figure 2. Melting point of In nanoparticles embedded in Al matrix for two methods of preparation as a function of particle diameter: ball milling (n) and spinning (l). HRTEM images illustrated the different In/Al interface structures, replotted

Fig. 2 plainly shows that examples arranged by the two techniques go through totally extraordinary liquefying practices which were explored utilizing differential checking calorimetry (DSC), in-situ HRTEM, and in-situ X-beam diffraction (XRD). On account of ball-processing system, there are unpredictable In particles and the incomprehensible arbitrary interfaces were shaped among particles and the grid, at that point the nanoparticles display the SDE Tm gloom, as portrayed beforehand. On account of liquefy turned examples, the In particles were discovered to be appropriated both in the Al GB and inside the Al grains.

The particles inside Al grains are shortened by octahedral shapes limited by {111}/(100) aspects and can be considered as epitaxial lucid interfaces uncovering the Tm increment with diminishing of r. It is fascinating to know whether different properties, not just dissolving point, are likewise changing under the ball-processed and liquefy turned nanoparicles in frameworks. The superheating has been additionally seen in the frameworks of Pb-Al and Ag-Ni both in the Al and Ni networks just as somewhat in layered Pb/Al films. On phenomenological level, superheating is clarified by change of root-mean-square sufficiency of warm vibrations of iotas on surface and in volume (Eq. and by adjustment of interfacial energy or the sound interface boundary among considerations and network.

Cohesive energy of nanostructured materials:

Cohesive energy is one of the significant physical amount that can be viewed as being straightforwardly identified with the idea of the warm security of nanostructured materials. It is the necessary energy to isolate the nanostructure into singular particles and can be utilized to foresee diverse physical amounts, like softening temperature, bubbling temperature, stage security and so on Other physical amounts like vanishing temperature, Debye temperature, Curie temperature, enactment energy of dissemination, opening arrangement energy are identified with the cohesive energy and ward on size.

Challenges to Considering the Size

Size as an autonomous level of opportunity: The thought of size as an autonomous level of opportunity which can be controlled free of sythesis, temperature and strain to yield materials that have new properties not showed by their traditional partners, is just being acknowledged from a business point of view. At the point when materials have size includes that are on the request for a couple of billionths of a meter, those materials regularly show new properties not found in their customary material partners and those properties can be changed freely of the materials organization. Try to create nanomaterials with firmly controlled size and size dissemination so the size subordinate properties arise and are discernable. Size reliance is additionally confounded when explicit surface highlights are liable for the novel properties of the material.

All things considered preparing should be controlled to yield both size and the specific surface highlights that are answerable for the materials remarkable qualities. Materials decreased to the nanoscale can abruptly show altogether different properties contrasted with what they display on a macroscale, empowering special applications. For example, hazy substances become straightforward (copper); dormant materials become impetuses (Platinum); stable materials turn flammable (aluminum); solids turn fluids at room temperature (gold); covers become channel (silicon). Material like gold, which is chemically dormant at typical scale.

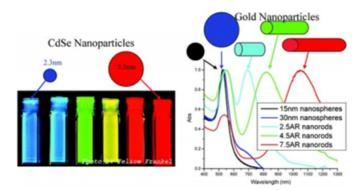


Figure 3 Size dependent properties of nanomaterials

Size assumes a significant part for examining the thermo-elastic properties of the nanomaterials. A significant exploration has been done on understanding their physical and chemical properties of the nanomaterials. Nanomaterials with molecule size of around 100 nm are of current interest since they show

honorable physical and chemical properties that may contrast from those of the relating mass partners. Nanomaterials can be the circular nanosolid, nanowire and nanofilm. Numerous thermoelastic properties like cohesive energy, liquefying temperature, moduli of elasticity, enthalpy and entropy and so forth rely upon the size of the group.

The frail restricting prompts low liquefying and edges of boiling over and have made these groups appealing to experimentalists. The effortlessness of the interatomic powers makes them similarly famous between scholars, who have utilized sub-atomic dynamics methods to reproduce and illuminate the troublesome issue of the strong to fluid stage progress in frameworks with few particles. Atomic bunches, shaped as totals of shut shell particles.

CONCLUSION

Considering the way that the nanomaterials are the foundation of science and technology, appropriate comprehension of the previously mentioned focuses is essential to bridle the capability of the nanomaterials. A basic audit of the significant writing uncovers that quality of vulnerability combined with energy actually continues. Consequently, the objective of present examination is to decide the thermo-flexible properties of the nanomaterials by considering the semi round approach with the group size.

References

- 1. Allahverdyan, A. E., Balian, R., and Nieuwenhuizen, T. M. (2004) "Quantum thermodynamics: Thermodynamics at the nanoscale", J. Modern Opt. 51, pp. 2703–2711.
- Alonso, J. A. (2005). Structure and Properties of Atomic, Imperial College Press 57 Shelton Street Covent Garden London WC2H 9HE.
- 3. Anderson, O. L. and Isaak, D. G. (2000) "Calculated melting curves for phases of iron," Ameri. Miner., 85, pp. 376-385.
- 4. Chauhan, R. S. Lal, K. and Singh, C. P. (2007) "Pressure dependence of melting temperature in alkali halides", Physica B, 396, pp. 211-213.
- 5. Dixit, G., Singh, J. P., Srivastava, R. C., Agrawal, H. M., Chaudhary, R. J. (2012) "Structural, magnetic and optical studies of nickel ferrite thin films", Adv. Mater. Lett., 3, pp: 21-26.
- Dixit, G., Singh, J. P., Srivastava, R. C., Agrawal, H. M., Choudhary, R. J., Gupta, A. (2010) "Annealing effect on the structural and magnetic properties of nickel ferrite thin films", Surface and Interface Analysis, 42, pp. 151-156.
- 7. Feynmann, R. P. (1959) "There's plenty of room at the bottom", Engineering Science, 23, pp. 22-36.
- 8. Gairola V and Semalty, P. D. (2014) "Vibrational properties of vacancy in Na and K using MEAM potential", Comm. Comp. Phys. 15, pp. 556-560.
- 9. Gross, D. H. E. (2001) "Microcanonical Thermodynamics. Phase Transitions in "Small" Systems", Singapore: World Scientific.

10. Hajer, E and Khandka, S. (2018) "Dielectric and Electro-optical properties of nemative liquid crystalline matrials with Gold nanoparticles", Liquid Crystal, 23, pp: pp. 121-127.