



Study on Volume Thermal Expansion Coefficient

Rama Nanad¹, Dr. Vipin Kumar²

Research Scholar, Department of Physics, OPJS University, Churu, Rajasthan, India ,
Department of Physics, OPJS University, Churu, Rajasthan, India

Abstract: Numerous properties of nanostructured materials rely upon their sizes. At the nanometer range, the properties of a given material may go amiss essentially from its mass partner because of enormous surface to volume ratio. As a result energizing properties of nanostructured materials can be ended up. Accordingly, specialists are keen on creating nanostructured materials by controlling the size, surface calculation, and usefulness to remove the exceptional properties of the material use. The old style model is Au, which is known as a glossy, yellow, respectable metal. Nonetheless, Au particles in nanometer size are altogether not quite the same as the mass partners 10 nm particles of Au ingest green light and subsequently seem red. The melting temperature diminishes drastically as the size lessens. Additionally, when particles of Au are of 1 nm breadth, they can transform into insulators.2-3 nm nanoparticles of Au are fantastic impetuses which likewise show extensive attraction. One more run of the mill model is photoluminescent semiconductor quantum dabs, for example, CdS with breadths 1-10 nm whose outflow frequency can be tuned by differing the size of the nanocrystals.

Keywords: nanostructured materials, size, surface to volume ratio, properties, Au particles, nanometer size, melting temperature, insulators, impetuses, photoluminescent semiconductor quantum dabs, CdS, nanocrystals

-----X

INTRODUCTION

In this way, the size-subordinate properties of various nanostructured materials have pulled in huge interest in research both hypothetically and tentatively. Size-subordinate properties include: synergist properties, electrochemical properties, warm properties, magnetic properties, optical properties, etc. New strategies for integrating nanoscale materials likewise uncovered that notwithstanding size, morphology/state of nanostructured materials can likewise significantly influence its physical properties. In this manner, it is imperative to examine the impact of various shapes alongside the size on the properties of nanostructured materials.

Challenges to Considering the Size

Size as an autonomous level of opportunity: The idea of size as a free level of opportunity which can be controlled autonomous of organization, temperature and strain to yield materials that have new properties not displayed by their customary partners, is just being acknowledged from a business point of view. At the point when materials have size includes that are on the request for a couple of billionths of a meter, those materials frequently display new properties not found in their normal material partners and those properties can be changed freely of the materials creation.

Attempt to make nanomaterials with solidly controlled size and size transport so the size subordinate properties emerge and are discernable. Size dependence is moreover jumbled when unequivocal surface

1

features are at risk for the exceptional properties of the material. Everything considered taking care of ought to be controlled to yield both size and the particular surface features that are liable for the materials fascinating characteristics. Materials diminished to the nanoscale can suddenly show entirely unexpected properties diverged from what they show on a macroscale, enabling stand-out applications. For instance, murky substances become clear (copper); inactive materials become driving forces (Platinum); stable materials turn ignitable (aluminum); solids turn liquids at room temperature (gold); covers become transmitter (silicon).

Material like gold, which is artificially inactive at commonplace scale (Kumar and Khandka, 2018) Can fill in as solid substance force at nanoscale. At the macroscale, gold (Au) is shimmering and yellow. Regardless, when the gold particles are 25 nm in size, they appear to be red. The more humble particles team up particularly with light, so the gold appears to be a substitute tone. Dependent upon the size of the particles, gold can appear to be red, yellow or blue.

Significance Of Morphologies Of Nanostructured Materials

Nanostructured materials with various morphologies are critical for wide scope of uses. For example, hexagon and boot molded Au nanoparticles are broadly utilized in biomedical applications, for example, biolabelling, clinical determination and treatment. Nanobelts having rectangular cross segment and uniform thickness are best reasonable for nanocantilevers and gas sensors. Nanoneedles have sharp tips so they could be magnificent field producers in level board show. Nanowires having tube shaped math and hexagonal cross segment are utilized as laser acquire medium in nanolasers. Generally speaking nanostructured materials, with intriguing morphologies have wide scope of utilizations, since they have preferable properties over their mass partners as far as low force utilization, low lasing limit and better effectiveness. Distinctive nanostructured materials and their morphologies are appeared in figures.




Figure 1: Different morphologies of Ag nanoparticles such as (a) cubes, (b) cuboctehedra, and (c) octahedral




Figure 2: Different morphologies of Au nanoparticles like (a) truncated tetrahedral and (b) tetrahedron




Figure 3: Morphology of prism shaped indium in nanoparticles

Thermal Stability Of Nanostructured Materials

For some reasonable applications, like reactant action, gas detecting, laser illumination for optical gadgets and so on warm solidness of nanostructured materials has been generally utilized, which is fundamentally described by melting temperature. For such applications, it is needed to heat the material at high temperature for better exhibitions. In any case, it is hard to make the unmistakable properties of nanostructured materials for application at high temperature. Henceforth the warm solidness ofsuch nanostructured materials can be improved by implanting them into some grids. Because of which, the warm strength might be expanded for inserted nanostructured materials.

REVIEW

Singh and Bhatt, (2010) Connections among's hardness and elastic properties, for example, mass modulus and Young's modulus are significant for the comprehension of the mechanical conduct of the materials. There are numerous confirmations that the mass modulus relies upon the size. Youthful's modulus is quite possibly the most principal boundaries to comprehend the elasticity of a given materials. It decides the essential elastic disfigurement limit of a materials under the difference in size. The mass worth of Young's modulus might be considered as a steady at a specific temperature. Besides, for nanosystems, Young's modulus doesn't show an all inclusive variety pattern with the size. The variety patterns rely emphatically upon the materials and the application conditions viz. size, shape, temperature, pressing factor and stress strategy.

Gross, (2011) Nano thermodynamics and elastic properties can be characterized as the investigation of little frameworks utilizing the techniques for factual thermodynamics. Little frameworks are those that show non-broad conduct and contain such few particles that as far as possible can't be applied.

Gupta et al., (2012) Information on thermo-elastic properties of nanomaterials is a need for modern and lab measures. Furthermore, such properties fill in as fundamental apparatuses for understanding the physical conduct of nanomaterials, for considering intermolecular communications, and for acquiring bits of knowledge into the sub-atomic nature of nanomaterials. They likewise give the essential premise to any improvements of hypothetical thermo-elastic models.

Feshbach, (2012) These and different effects lead to the non broad character of the thermodynamic possibilities. Second, the changes of thermodynamic factors about their normal qualities might be so huge

in a little framework that these factors at this point don't have a reasonable physical importance. Nanomaterials have more interesting physical and chemical properties than their mass partners. The logical interest for mass nanomaterials is brought about by their uncommon design. The later can be described by a group size equivalent to a few many nanometer. Simultaneously volume part of limit regions become huge and can reach and even surpass the volume part of the heft of bunch in the given materials. Bunch size assume a significant part on the thermo-elastic properties of the nanomaterials, these properties are firmly identified with the size of the materials. The thermoelastic properties of the nanomaterial level. The restricted size of bunch influences a few customary disengagement components

Alonso, (2015) Researchers and architects in scholarly and mechanical examination need such information and will profit by a cautious assortment of existing information. Then again, particularly thermoelastic properties of nanomaterials are acquiring expanding interest on account of their extraordinary physical properties, and thermodynamic information at raised pressing factors are required for upgrading applications, e.g., partition activities of complex combinations in the high-temperature blend of nanomaterials, recuperation of nano squanders, precipitation, fractionation and refinement of nanotoxicity and considerably more

Kondepudi, (2018) Despite the fact that Boltzmann, probably, didn't consider non-broad frameworks, his plan of measurable thermodynamics depended neither on the utilization of as far as possible nor on any suspicion of extensivity. The equivalent applies to Gibbs outfit hypothesis, which can likewise be utilized to depict the conduct of little frameworks. Notwithstanding, this isn't valid for old style thermodynamics, which depends on various presumptions that may prompt scrutinizing its legitimacy on the nanoscale. Care should be practiced while applying thermodynamics to nanosystems. In the first place, amounts like interfacial energy, which could be securely ignored for enormous frameworks, should be mulled over.

OBJECTIVES OF THE STUDY

To study on Dependency of Size and Shape on Volume Thermal Expansion Coefficient of the Nanomaterials

RESEARCH METHODOLOGY

Formulation of V/V₀And a_n Of Nanomaterials

Volume Thermal Expansion Coefficient

It is notable that both the cohesive energy and temperature are the boundaries to portray the bond strength of the materials, materials extend when warmed and contract when it cooled. The adjustment of measurement of the materials is straight identified with the adjustment of temperature. In this manner, volume warm extension coefficient α is given as.

 $\alpha = \frac{1}{v} \left(\frac{dv}{d\tau} \right)_{\dots}$ (1)

where V is the volume, P is the pressure and T is the temperature.

The Anderson Gruneisen parameter (Anderson et al., 1992) is given by

 $\delta_{T} = -\frac{1}{aB_{T}} \left(\frac{\partial B_{T}}{\partial T} \right)_{p} = \frac{V}{a} \left(\frac{\partial a}{\partial V} \right)_{p} \qquad (2)$

and bulk modulus reads as

 $B_T = -V \left(\frac{\partial P}{\partial V}\right)_T \tag{3}$

Using the Maxwell thermodynamics relation given by Wallace (Wallace, 1972) we have

 $B_T \left(\frac{\partial \alpha}{\partial P}\right)_T = \frac{1}{B_T} \left(\frac{\partial B_T}{\partial T}\right)_P \tag{4}$

From Eqs. (3) and (4), Anderson parameter can also be defined as

 $\delta_T = \frac{v}{\alpha} \left(\frac{\partial \alpha}{\partial v} \right)_P \dots (5)$

On solving the above Eq., we have

 $\frac{\alpha}{\alpha_0} = \left(\frac{\nu}{\nu_0}\right)^{\delta_T} \tag{6}$

Where α_0 and V_0 are volume thermal expansion coefficient and volume at room temperature and atmospheric pressure, respectively.

Dependency of Size And Shape On Volume Thermal Expansion Coefficient Of The Nanomaterials

The warm development coefficient is the addition in the cross section length per degree ascend in temperature. We inferred a numerical model for warm development coefficient as a component of the bunch size. It has been depicted that the warm extension coefficient has the unit of proportional size and temperature, in unit of (D-1) and (K⁻¹), however, we are more keen on the volume warm development coefficient with the difference in bunch size. The bunch size will influence the design of materials every which way. Subsequently, a term volume warm development coefficient α n is utilized for nanomaterials, which has comparative as direct warm extension coefficient. For isotropic materials, the material extends evenly every which way. The volume warm extension coefficient of isotropic materials identifies with straight warm development coefficient given as $\alpha b = 3\alpha$. Then again, they grow unevenly every which way for anisotropic material relying upon the gem design and estimation heading. For most materials, the warm development coefficients are in the scope of 10^{-5} K⁻¹

In our examination, we have determined the volume warm extension coefficient α / of Ag, Al, Au, Cu, Ni, Pb, Sn and Zn nanomaterials by considering the group as a cubo-octahedral organized for example semi circular construction. We additionally inferred the statement of α n (D) for various shapes as nanosolid, nanowire and nanofilm under the capacity of bunch size, which is given in Eqs. separately. The variety

International Journal of Physical Education & Sports Sciences Vol. 16, Issue No. 2, October-2021, ISSN 2231-3745

inclination of the volume warm extension coefficient of Ag nanomaterial concerning group size and various states of the nanomaterials assessed by Eqs to is appeared in Fig. 4. The hypothetical outcomes got by Eq. for Ag nanomaterial for wire shape is looked at in Fig. 4 alongside the trial information of Ag nanowire given by Hu et al. (2003). It is seen that the warm development coefficient increments with diminishing the group size, which is comparative as test information. Albeit, the level of surface molecule is high at little group size, consequently, surface iotas contain tremendous surface energy as a result of huge number of unsatisfied bond on a superficial level. As we increment the size of group, there is uncommon change in the metal crystallography like as grid withdrawal or misshapening, the presence of imperfections, modifications of the surface molecule or change in morphology, prompts drop in the inside surface energy of the nanomaterials and accordingly, a lessening in volume warm development coefficient with the expansion in bunch size. A little deviation saw in Ag nanosolid and nanofilm when contrasted with the nanowire due with effect of γ on the shape. The request for the volume warm extension of the Ag nanomaterial comes out*an-SOLID an-WIRE an-FILM*.

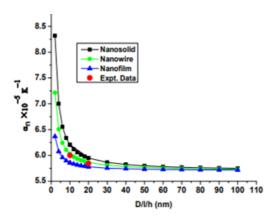


Figure 4 Volume thermal expansion coefficient an as the function of cluster size D of Ag nanomaterial. The solid lines with symbol represent the model prediction. are used for calculation for Ag nanosolid, nanowire and nanofilm respectively. The symbol • shows the experimental results of Ag nanowire

EXPECTED OUTCOME

The volume warm development coefficient (α n) and volume warm extension (*V*/*V* 0) need to assume an indispensable part for the dependability of nanomaterials and gadgets, particularly for nanomaterials with potential and wide applications. The model has been utilized to depict the volume warm extension coefficient and volume warm development of Ag, Al, Au, Cu, Ni, Pb, Sn and Zn nanosolid, nanowire and nanofilm with group size, by considering a bunch construction of nanomaterials as a cubo-octahedral. The bond strength and length of various nanomaterial shifts with the temperature by various sum so we have likewise contemplated the variety of volume warm development with temperature up to 1000 K at consistent bunch size. We can likewise apply the model with bunch size which is more noteworthy than nuclear measurement for study the thermo-elastic properties of nanomaterials.

References

- 1. Bhagwat, M. and Ramaswamy, V. (2004) "Synthesis of nanocrystalline zirconia by amorphous citrate route: structural and thermal (HTXRD) studies. Mater. Res. Bull., 39, pp. 1627-1640.
- 2. Chandra, J., Kandpal, D. and Gupta, B. R. K. (2009) "Study of thermo-elastic properties of nanomaterials under high temperature", Physica B, 404, pp. 1087-1091.
- 3. Dixit, G., Singh, J. P., Srivastava, R. C., Agrawal, H. M. (2013) "Structural, optical and magnetic studies of Ce doped NiFe2O4 nanoparticles", J. Magnetism & Magnetic Mater., 345, pp. 65-71.
- 4. Dubey, V. and Singh, S. (2002) "Formation of Oxygen related donors in step-annealed CZ-silicon", Bull. Mater. Sci., 25, pp. 589-592.
- 5. Gairola, V, Semalty, P. D. and Ram P. N. (2013) "Vibrational properties of vacancy in bcc transition metals using embedded atom method potentials", Pramana J. Phys., 80, pp. 1041-1045.
- Regel A. R. and Glazov V. M. (1995) "Entropy of melting of semiconductors", Semiconductor, 29, pp: 405-417.
- Xiong, S., Qi, W., Cheng, Y., Haung, B., Wangab, M., and Yenjun, L., (2011) "Universal relation for size dependent thermodynamic properties of metallic nanoparticles" Phys. Chem. Chem. Phys., 13, pp. 10652–10660.
- Sunil, K and Sharma, B. S. (2012) "Thermoelastic properties of alkali halides at high temperatures", Indian J Pure & Appl. Phys., 50, pp. 387-397. Takagi, M. (1954) "Electron-Diffraction Study of Liquid-Solid Transition of Thin Metal Films," J. Phys. Soc. Japan 9, pp. 359-363.
- Feshbach, H. (1988) "Small systems: When does thermodynamics apply"? IEEE J. Quant. Electron. 24, pp. 1320–1322.
- Dixit, G., Singh, J. P., Srivastava, R. C., Agrawal, H. M. (2012) "Magnetic resonance study of Ce and Gd doped NiFe2O4 nanoparticles", J. Magnetism and Magnetic Materials, 324, pp. 479-483.
- Cao, G. (2008) Nanostructures and Nanomaterials: Synthesis, Properties, and Applications, Imperial College Press 57 Shelton Street Covent Garden London WC2H 9HE.
- Bhatt, S. C., Nautiyal, O. P. and Semwal, B. S. (2010) "Preparation, Characterisation and Dielectric Properties of Ag1-xNaxNbO3 ceramic system", Processes and Characterization of Advanced Nanostructured Materials, Macmillan Publishers India Ltd., 1, pp. 9-14
- Zhang, Z., Lu, X. X. and Jiang, Q. (1999) "Finite size effect on melting enthalpy and melting entropy of nanocrystals," Physica B, 270, pp: 249–254. Zhao, M., and Jiang, Q. (2010) "Size effect on thermal properties in low-dimensional materials" Key Eng. Mater., 444, pp. 189-217

7