www.ignited.in

Investigation of the Thickness of Various Materials and Gauge Ultrasonic Speed

Ravi Kumar¹* Dr. T. H. N. Singh²

¹ Research Scholar

² Assistant Professor, CMJ University, Shillong, Meghalaya

Abstract - Accordingly, ultrasonic measurements have been used by several authors to monitor the evolution of the viscoelastic moduli of polymers as a function of time or temperature and, recently, become a characterization technique of its own right, generally known as ultrasonic dynamic mechanical analysis (UDMA). Often the technique is used in conjunction with rheological methods as a means of providing a better insight into the viscoelastic behavior of polymer systems. As yet UDMA is underutilized primarily because of the low operating temperatures (usually below 100°C) of commercially available ultrasonic transducers, and also due to the requirement of a coupling medium to ensure an efficient energy transfer mechanism between the transducer and the test material. Despite these limitations, this paper shows that the use of ultrasonics is potentially a powerful method for the characterization of polymers, particularly as a tool for online monitoring of events occurring during polymer processing and in the manufacture of polymer matrix composites. The aim of this paper is to review the progress made in recent years, highlighting the potential and reliability of UDMA for monitoring physical transitions in polymers such as glass transition, melting, crystallization, as well as physical changes taking place during curing of thermosetting resins.

INTRODUCTION

Notwithstanding the way that the material science behind ultrasound age, propagation, ID, and change into practical information is decently marvelous, its clinical application is much less intricate. Since ultrasound imaging has improved gigantically all through the latest decade, it can give anaesthesiologists opportunity to honestly picture target nerve and appropriate anatomical structures. A ultrasound-guided nerve square is a fundamental improvement district employments of ultrasound advancement and has become an essential bit of nearby sedation. fundamental Understanding the ultrasound material science presented here will be helpful for anaesthesiologists to appropriately pick the transducer, set the ultrasound structure, and a short time later get satisfactory imaging.

Ultrasonic Studies

Term ultrasonic got from the Latin words "ultra" implies past, and "sonic" connotes sound. Ultrasonic is the piece of material science stressed over ultrasonic waves; it is portrayed as the vibrations of frequencies more important than the uttermost spans of the discernible range for individuals that are, more critical than around 20

KHz. Ultrasonics is the mix of science and development that is investigation of acoustics and the advancement of sound. Sonic term is applied to those ultrasound waves which are ranges between high frequencies.

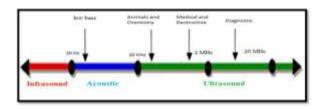


Figure 1: Ultrasonic Frequency Spectrum

As indicated by recurrence, sonic range is partitioned into primary three districts:

- a) low repeat, high power ultrasound
- b) high repeat, medium power ultrasound
- c) high repeat, low power ultrasound

Low repeat sonic waves ranges between 20 KHz to 100 KHz, high repeat yet medium power ultrasound ranges between 100 KHz to 1 MHz and high repeat low power ultrasound ranges between 1 MHz to 10 MHz. Sonic range between 20 KHz to around 1

MHz is used in zoochemistry and frequencies more than 1 MHz are used in clinical and decisive ultrasound (Kocis and Figura, 1996).

Ultrasonic waves are undeniable from electromagnetic waves in that they required a vehicle for propagation. Like some other wave, a ultrasound wave is portrayed by its repeat (f), speed (U) and plentifulness or power (A). Acoustic waves can be appointed longitudinal waves, shear waves and surface or Rayleigh waves. In longitudinal waves the particles advance toward the dislodging, while in shear waves the improvement is inverse to the improvement of the wave (Benson, 1972).

The forefront ultrasonic time began in midtwentieth century by Langevin's. Current ultrasonic's was begun using high-repeat acoustic waves and quartz resonators for submarine area in 1917. The starting stage progress of ultrasonics is moderate anyway it was predictable in the estimations of the propagation constants of materials. Early achievements joined Pierce's quartz-driven ultrasonic interferometer in 1925 and the disclosure in 1932 by Debye and Sears and moreover by Lucas and Biquard of the ultrasonic diffraction pounding. A critical event during 1930 was the initiating work of Sokolov in 1934 in ultrasonic blemish area.

Ultrasonic Waves

The ultrasonic waves are transmitted through a substance. The substances are of two sorts. Each type causes express advancement in part. The manners in which that these parts follow and move considering the wave are called their circles. Dependent upon the course of propagation, simple waves are disengaged into two sorts, for instance, if the circles bearing and line of propagation are comparing to each other, the waves are called longitudinal waves. If the parts way and orientation of propagation is inverse to each other, the waves are called transverse waves or shear waves. Offer adaptability doesn't have in liquid along these lines, transverse waves can't exist in liquid medium.

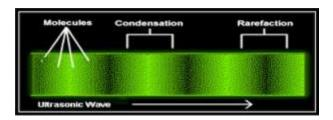


Figure 2 Propagation of Ultrasonic Waves in Liquid Medium

Due to short wavelength rectilinear propagation characteristic exhibited . Because of short wavelength ultrasonic waves have many applications. To investigate the structural and physicochemical behaviour of pure liquids and their liquid mixtures, many researchers used low amplitude ultrasonic waves.

Production of Ultrasonic Waves

Depending upon the frequency range and power output, the ultrasonic generators can be divided into two groups:

- Mechanical Generators
- Electrical Generators

I) Mechanical Generators:

They are further divided into two groups:

- Gas Driven
- Liquid Driven

Gas Driven: Galton's Whistle and Siren these are simple devices to produce ultrasonic waves with frequencies up to 30 KHz.

Liquid Driven: One form of energy is converted into another form by using a device called as a transducer.

II) Electrical Generators:

They are widely used for producing ultrasonic and are subdivided into two categories:

- Magnetostriction Generator
- Piezoelectric Generator

Magnetostriction Generator:

Magnetostriction is the property by which ferromagnetic material changes in length when placed in a magnetic field. Used ferromagnetic material is in the form of rod and kept in parallel to the length. This phenomenon can be used to produce ultrasonic waves. Frequencies up to 100 KHz can be obtained by using this method.

Magnetostriction Oscillator:

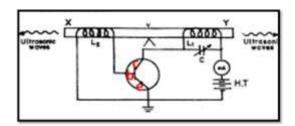


Figure 3 : Magnetostriction Oscillator

b) Piezoelectric Generator:

At the point when certain precious stones (quartz, tourmaline and Rochelle salt) are exposed to pressure, they show inverse electrical charges on their inverse bringing about a possible distinction. On the other hand, if inverse sides of the precious stone are kept up at various electric possibilities by applying a voltage, at that point the gem cut extends or agreements. This marvel is known as piezo electric impact which is utilized in the creation of ultrasonic influxes of high recurrence.

Piezoelectric Effect

The production of ultrasonic waves piezoelectric generator depends nogu piezoelectric effect. Consider a natural quartz crystal which is a very common form of silica and is found in the form of a hexagonal prism with hexagonal pyramids at both the ends as shown in Figure 1.5. The axis joining the two crowns or pointed ends of the crystal is known as the optical or Z-axis. Figure 1.5 and 1.6 shows a section of the crystal at right angles to the Z-axis. Three axes XX, X'X', X"X" passing through the corners of the hexagon are known as the X-axis or electrical axes. The three axes YY, Y'Y' and Y"Y" which are perpendicular to the faces of the crystal and are at right angles to the respective electrical axes are known as the Y-axis or mechanical axes. The three axes ZZ, Z'Z' and Z"Z" which are perpendicular to the faces of the crystal and are at

right angles to the respective electrical axes are known as the Z-axis or optical axes.

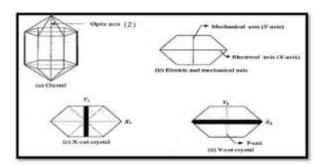


Figure 4 : Piezoelectric Quartz Crystal

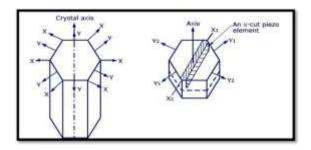


Figure 5 X-Y axes of a Piezoelectric Quartz
Crystal

At the point when a crystalline material, for example, quartz or tourmaline, is exposed to mechanical worry along Y-hub, electrical charges show up on the essences of the gem opposite to that pivot. On the other hand, if electrical charges are put along faces opposite to X-pivot, a mechanical strain and change in measurements are created along Y-hub. This property by which electrical and mechanical properties are interconnected in a gem is known as the piezoelectric impact.

LIQUID MIXTURES

Fluid blends have pulled in significant consideration because of their uncommon conduct (Ewing et al 1970). In most substance forms, fluid blends applications as discovered more reasonable opposed to unadulterated fluid. They are basic in practically all enterprises and every organic science. Synthetic procedure businesses, materials are regularly dealt with in fluid structure and as a result, the physical, concoction, and transport properties of liquids expect a lot of significance. Fluid blends in process ventures are frequently isolated into their segments by mass exchange tasks, for example, refining and extraction. The structure of such activities requires quantitative appraisals of the properties of fluid blends.

As of late there has been extensive advancement in the examinations on intermolecular collaborations and the inside structure of fluid blends. This is

connected with the chance of use of results for understanding of issues associated with the cooperations of the particle and particle dissolvable sort inside the fluid framework. Studies for assurance of various thermophysical properties of fluid blends inside wide scope of arrangement and temperature are important wellspring of data that might be utilized to analyze the connection between the inward structure of the framework and its physical properties. The adjustment in focus and shifting temperature influences compressibility of arrangement, which gives thought regarding atomic communications in fluid blends.

OBJECTIVES OF THE STUDY

- 1. To investigation employment monstrosity of nuclear relationship in choosing express properties and structure of sub-nuclear systems
- 2. To gauge the thickness of various materials and gauge ultrasonic speed in these materials.

LITERATURE REVIEW

Shashi Kant et al., 2017 decided the molar volume, thickness and conductance of lithium chloride (LiCl), sodium chloride (NaCl) and potassium chloride (KCI) in 0.01 m watery ascorbic corrosive from thickness, consistency conductance information at temperatures 303.15, 308.15, 313.15 and 318.15 K. The solutedissolvable communications for LiCl, NaCl and KCl have been derived from vo, B-coefficient of Jones-Dole condition and fmo values. They saw from molar volume, consistency and conductance considers that LiCl, NaCl and KCl acts as structure-breaker in 0.01 m watery ascorbic corrosive arrangement. The vitality of enactment for LiCl, NaCl and KCl is determined from conductance and consistency information and it has discovered that Efis not exactly Elj.

Qiang Zhao et al., 2017 estimated obvious molar volumes (V) of myo-inositol in water and in watery arrangements of basic earth metal salt MCI2 (M = Mg, Ca, Sr, Ba) under different focuses and temperatures going from 293.15K to 318.15K by an exact vibrating-tube advanced densimeter. They determined fractional molar volumes (V0) to acquire the comparing move

fractional molar volumes ('trsV0) of the polyol from water to different salt arrangements. The trial results show that V0 of myo-inositol increments with improvement of salt fixation and climb of temperature. They deciphered outcomes emerge from the predominant collaboration of MCI2 with the charged focuses of myo-inositol. 'trsV0 of myoinositol increments with upgrade of convergence of MCl2 while diminishes with the rising

temperature. They examined polyol atoms and concurrent particles just as the polyol atoms and dissolvable atoms with a cosphere cover model.

Parampaul K. Banipal et al., 2010 assessed limitless weakening standard fractional molar volumes, V02, for different mono-, di-, and trisaccharides, and their subsidiaries (methyl glycosides) at molalities running from 0.04 to 0.12 mol kg-1 in watery arrangements of magnesium chloride of 0.5, 1.0, 2.0, and 3.0 mol kg-1, over a scope of temperatures from 288.15 to 318.15 K by thickness estimations utilizing a vibrating-tube densimeter. These information have been used to decide the relating standard halfway molar volumes of move, 'tV02, of saccharides and methyl glycosides from water to watery magnesium chloride arrangements. These outcomes have been contrasted and those prior announced within the sight of electrolytes. An endeavor is made to decipher the volumetric properties information regarding the stereochemistry of the solutes.

Yasmin Akhtar et al., 2010 determined densities and ultrasonic speeds of glycine (0.01-0.09 M) in fluid NaCl and MgCl2 (0.02 and 0.06 M) arrangements at 303K. From these exploratory information, they determined adiabatic compressibility, obvious molar volume, clear molar adiabatic compressibility. fractional molar volume and halfway molar adiabatic compressibility, at unending weakening for all the ternary frameworks. The information have been deciphered as far as solute-solute and solutedissolvable communications. These outcomes uncover that dipole-dipole and particle dissolvable cooperation are solid in glycine-fluid MgCl2 than in glycine-watery NaCl.

Shashi Kant et al., 2011 estimated the thickness and ultrasonic speed estimations for magnesium chloride (MgCl2), calcium chloride (CaCl2) and strontium chloride (SrCl2) in 2% fructose arranged in 0.01m fluid NaCl at temperatures 303.15, 308.15, 313.15 and 318.15K. These boundaries were utilized to figure different thermodynamic and acoustic boundaries, for example, clear molar volume (Iv), restricting evident molar volume (Iv0), constraining obvious molar volume expansibility (IE0), adiabatic compressibility (E), intermolecular free length (Lf), unwinding time (W) and Gibb's free vitality of enactment. The outcomes have been examined as far as particle dissolvable, particle collaborations. Further structure making/breaking conduct of MgCl2, CaCl2 and SrCl2 has been examined and structure breaking conduct of these metal chlorides in fructose included with fluid NaCl has likewise been accounted for.

Shashi Kant et al., 2011 decided evident molar volume (Iv), constraining obvious molar volume (Iv0), restricting clear molar volume expansibility (IE0), adiabatic compressibility (E) intermolecular free length (Lf), unwinding time (W) and Gibb's free

vitality of initiation for unwinding process ('G*) for magnesium chloride (MgCl2), calcium chloride (CaCl2) and strontium chloride (SrCl2) in 4% fructose in 0.01m fluid NaCl at temperatures 303.15, 308.15, 313.15 and 318.15 K. The thickness and ultrasonic speed estimations were utilized to decipher particle dissolvable, particle cooperations happening in the frameworks. The structure making/breaking conduct of MgCl2, CaCl2 and SrCl2 have been talked about and structure breaking conduct of these metal chlorides in fluid NaCl has been accounted for.

CONCLUSION

In the current work volumetric, compressibility and transport boundaries of L-serine, L-valine and Lphenylalanine in fluid potassium nitrate arrangements at 308.15 K were gotten utilizing thickness, consistency and ultrasonic speed information, and the outcomes have been utilized to examine the presence of particle dissolvable communications. From the extent of K , $\Delta\Box$ $V\Box0$ and the estimations of B-coefficient, it very well may be inferred that L-serine has more grounded particle dissolvable association than the other two The exchange acids. adiabatic compressibility $K \square \square 0$ and move volume $\Delta V \square 0$ information recommend that particle and particle hvdrophilic gathering cooperation's commanding over the particle non polar gathering associations.

REFERENCES

- Abraham, R., Jugan, J., Khadar, A., (1996), Theoretical estimation of ultrasonic velocity in ternary mixtures of methyl ethyl ketone and n-nonane with n-alkanols. J. Pure Appl. Ultrason. 18, 114–117.
- 2. Acharya, S, R. Paikray & G.C. Mohanty, (2003) Ultrasonic study of binary mixture of DIBK (di-isobutylketone) with polar liquids, Indian Journal of Pure & Applied Physics, 41 855-890.
- 3. Acosta J., Arce A., Rodil E. and Ana Soto (2001), Speeds of Sound, Refractive Indices, and the Corresponding Changes of Mixing at 25°C and Atmospheric Pressure for Systems Composed by Ethyl Acetate, Hexane, and Acetone, J. Chem. Eng. Data, Vol.46, pp.1176-1180.
- 4. Adgaonkar C.S. and Agnihotri,(1989), Theoretical evaluation of ultrasonic velocity in binary liquid mixtures, Ultrason,27, 248-251.
- 5. Adhikhari, A. B., Rahman, I. M., Uddin, M. A., Hasegawa, H., & Majid, M. A. (2009).

Volumetric behavior of the binary mixtures of methyl ethyl ketone with n-hexane, cyclohexane, and benzene at T=(303.15, 313.15, and 323.15) K. Journal of Chemical & Engineering Data, 54(3), 1138-1141.

- 6. Akhtar, Y., & Ibrahim, S. F. (2011). Ultrasonic and thermodynamic studies of glycine in aqueous electrolytes solutions at 303K. Arabian Journal of Chemistry, 4(4), 487-490.
- 7. Ali A. and Nain A.K. (2002) 'Ultrasonic study of molecular interaction in binary liquid mixtures at 30°C', Pramana, Vol.58, pp.695-701.
- 8. Aswale S S, Aswale S R, Tayade D T and Raghuwanshi P B(2008), Apparent molar compressibility and specific acoustic impedance of alpha-bromo-acetophenones and coumaran-3-ones in ethanol and dioxane solvents, J. Pure. Appl. Ultrason. 30, pp. 62-68
- 9. Awwad A., Kanbrur F.I. and Albos E.I., (1984), Excess volumes of (an n-alkanoal + N- formylmorpholine), J. Chem. Thermodyn., 16, 733.
- B H Venkatraman, K B R Varma, (2006), Structural and optical properties of (100-X) (Li2B4O7)-X (Sro-Bi2O3-0.7Nb2O5-0.3 V2O5) glasses and nanocrystal composites, Opt. Mater. 28, 1423.
- 11. Baccaro, S., Cecilia, A., Cemmi, A., Chen, G., Mihokova, E., & Nikl, M. (2001). Optical characterization under irradiation of Ce3+ (Tb3+)-doped phosphate scintillating glasses. Nucle Sci, IEEE Transac, 48(3), 360-366.
- 12. Bachu, R. K., Patwari, M. K., Boodida, S., & Nallani, S. (2008). Volumetric and transport properties of binary liquid mixtures of aliphatic ketones with phenylacetonitrile at T= 308.15 K. Journal of Chemical & Engineering Data,53(10), 2403-2407.

Corresponding Author

Ravi Kumar*

Research Scholar