Analysis on the Pattern and Growth of GDP in India

Apurba Barman¹* Dr. Randheer Singh Bhinchar²

¹ Economics

Abstract – We investigate the job of exports in India's monetary growth and analyze whether the exported growth speculation (ELGH) applies to India. Our causality investigation offers help for the legitimacy of the ELGH for India for the post-exchange progression period (however not for the preliberalisation time frame). Blunder fluctuation decay and different investigations are likewise embraced; these substantiate the consequences of the causality examination and propose that the fast growth of exports plays had a significant influence in expanding the growth rate in India following exchange advancement 1991. The connection between exports, imports and financial growth in India has been examined by an enormous number of experimental investigations in the new past. Notwithstanding, this paper analyzes the connection between exports, imports and financial growth in a neglected way. The investigation utilizes month to month dataset interestingly. Johansen's Cocombination and Granger causality tests were utilized in the experimental examination, utilizing Augmented Dickey Fuller (ADF) and Dickey Fuller (DF) tests. The current investigation covers information of 12 years' time span from April 2005 to March 2017.

Keywords - Trade, Pattern, Growth, GDP, Economic

-----X------X

INTRODUCTION

Economic Growth: The Need

An economy is said to develop when the nation's (GDP) rises. Economic growth is of key importance for all economies. Since for all intents and purposes all nations experience growth in populace over the long haul. So growth in GDP is required essentially to keep up current way of life. Truth be told, assuming ways of life are to ascend after some time, GOP should become quicker than populace.

Economic growth is likewise basic for economic turn of events. Economic advancement alludes to the accomplishment of a personal satisfaction for the normal resident of a country that is practically identical to that appreciated by the normal resident of a country in a cutting edge economy. Economic advancement is described by such things as undeniable degrees of utilization, expansive based instructive accomplishment, satisfactory lodging and admittance to great medical services and so forth Accomplishment of these objectives can come about solely after significant stretches of supported undeniable degrees of economic growth.

One of the important issues that have overwhelmed the discussion in the global growth writing is the job of

exports in economic growth. Numerous business analysts have contended that more fast growth of exports can prompt higher economic growth. This is the alleged export-drove growth theory (ELGH) (see, for instance, Beckerman 1965; Balassa 1978, 1985; Bhagwati 1978, 1988; Edwards 1998; Shirazi and Manap 2005). A few reasons are given to help the ELGH:

Trade and Economic Growth

Worldwide Trade can influence the degree of economic growth of an economy. With jobless assets, an increment in export deals will prompt a general development underway and going with fall in joblessness rate. Worldwide exchange likewise takes into consideration acquisition of capital products from outside nations and opens an economy to mechanical advances accomplished round the globe.

Then again, economic growth can influence the sorts of products a nation can exchange. An innovative development in a nation's import-contending area, could prompt a general decrease in the volume of exchange of a country. In this manner, global exchange and economic growth are firmly related.

² Associate Professor, Department of Economics, CMJ University, Shillong, Meghalaya

An expansive political agreement has arisen in the course of the last decade about the basic requirement for India to accomplish and keep a seven percent in addition to yearly growth pace of genuine Gross Domestic Product (GDP) to make a huge and solid scratch on the long-standing issue of contemptible neediness. Notwithstanding, inseparable connection between the socially acknowledged target of fast economic growth and globalization that has been on the public economic plan since the commencement of the 1991 economic approach changes has not been seen and acknowledged by a wide cross-segment of intellectual elite including strategy producers, financial analysts and political pioneers.

Export-Led Growth (ELG) Proposition

The advocates of Exports drove Growth speculation (ELG) (Neoclassical school of financial experts) hypothesize that exports make a huge commitment to economic growth. Upgraded specialization, full limit usage of the plant size, getting advantages of the more prominent economies of scale, expanding the pace of speculation and mechanical change are a portion of the advantages which can be procured through exports (Krueger, 1978; Kavoussi, 1984; Ram, 1985). Moreover, exports can give unfamiliar trade that permits to more imports of middle of the road merchandise, which thusly raises capital arrangement and in this way, animates yield growth in non-industrial nations.

The defenders of Growth drove Export theory (GLE) like (Krugman, 1984) and Lancaster (1980) hold the opposite see that economic growth prompts improvement of abilities and innovation, and with this, expanded effectiveness, along these lines making a near advantage for the country that works with exports. A huge assemblage of writing is accessible on the exact assessment of the part of export execution in the economic growth measure.

The previous investigations utilized basic connection coefficient among export and economic growth to check the affiliation. They have discovered some relationship among export and yield (Emery, 1967; Kravis, 1970; Bhagwati, 1978; Krueger, 1978). A few investigations like (Balassa, 1978; Tyler, 1981; Feder, 1982; Ram, 1985) analyzed the connection among exports and yield utilizing the common least squares (OLS) relapse on cross-area information growth inside a neoclassical creation work system. Other country-explicit investigations like (Jung and Peyton, 1985; Sung-Shen et al., 1990; Bahamini-Oskooee et al., 1991) inspected the causality between export growth and economic growth utilizing Granger or Sims causality tests. Late examinations test the ELG speculation utilizing the cointegration and mistake revision models (see (Ghatak and Stephen, 1997; Islam, 1998; Dhawan and Biswal, 1999; Ekanayake, 1999; Anwar and Sampath, 2000; Nidugala, 2000; Love and CHANDRA, 2004; Dash and Rajesh, 2007).

Theoretical Underpinnings

Four potential connections could emerge among exports and yield: export-drove growth, growth-driven exports, the two-way causal relationship and no connection and no causal impacts between exports growth and economic growth. Studies like Krueger (1978), Feder (1982) and Thornton (1996) find that nations exporting an enormous portion of their yield appear to become quicker than different nations. The growth of exports invigorates the economy in general as mechanical overflows and different externalities. Barro and Xavier (1995), additionally hold the very view and contend that more export arranged economies have a more noteworthy capacity to retain innovative advances created in the main nations.

A GLE conventionality is contended by business analysts like Krugman (1984) and Lancaster (1980); who advocate that economic growth prompts upgrade of abilities and innovation, and with this, expanded effectiveness, consequently making a near advantage for the country that works with exports. A criticism connection among exports and yield can likewise hold under specific cases. For ascend instance. exports may from the acknowledgment of economies of scale because of usefulness gains; the ascent in exports may additionally empower cost decreases, which may bring about additional efficiency acquires Helpman and krugman (1985). Bhagwati (1988) contends that expanded exchange (independent of cause) creates more pay, which prompts more exchange, etc.

OBJECTIVES OF THE STUDY

- To study on trade and economic growth & The Pattern And Growth Of GDP In India
- 2. To study on export-led growth (elg) proposition

REVIEW OF LITERATURE

Deepak Lal's perceptions" (2012) Trade without anyone else can once in a while be the significant determinant of growth, inward factors are more important in clarifying the abundance of a country Yet, however streamlined commerce is definitely not an adequate condition for growth, it might in numerous cases be a vital one Though it may not be the motor', unfamiliar exchange remains - in Kravis' wonderful expression - 'the hand lady of growth " As respects the traditional hypothesis of relative benefit it is additionally underlying a static model with given innovation and creation conditions which will undoubtedly change during the time spent advancement Thus, global exchange is to be seen in a powerful system and in a growth model applicable to the creating economics

Journal of Advances and Scholarly Researches in Allied Education Vol. 15, Issue No. 7, September-2018, ISSN 2230-7540

Another part of the examination of the hypothesis of growth and global exchange is concerned with the wellsprings of growth and their impact on worldwide exchange These sources are as expansion in factor enrichments and innovative advancement just as the idea of mechanical advancement

The investigation of the impact of expansion in factor blessings on global exchange has been made as far as Rybczynski hypothesis which expresses that in the event that one of the components of creation expands, the others being consistent, the yield of the great utilizing the gathering factor seriously will increment and the yield of the other great will diminish in outright sum gave that ware and factor costs are kept steady This hypothesis, anyway has been additionally broke down by different market analysts who have discarded these suspicions and have investigated the overall harmony ramifications of this hypothesis

According to underlying models of economic turn of events, nations ought to expand from essential exports into made exports to accomplish maintainable growth (Chenery, 2012, Syrquin, 2013) Vertical export enhancement could as per the Prebisch-Singer theory diminish declining terms of exchange for item subordinate nations Export flimsiness is another justification the advantages of export expansion, which is closely resembling the portfolio impact in finance Commodity items are regularly dependent upon unstable market costs so nations that are subject to these products may experience the ill effects of export insecurity

Creating an extending set of export items can be viewed as a powerful impact of export enhancement on higher per capita pay growth Relatedly, Agosin (2017) fosters a model of export broadening and growth where nations underneath the mechanical wilderness augment their near advantage by mirroring and adjusting existing items Furthermore, models in the item cycle writing (Grossman and Helpman, 2017) acquire variety of export items by the North advancing and the South prevalently impersonating and exporting the items from modest work nations

The observational writing on the connection between export enhancement and per capita pay designs is little Al-Marhubi (2013) in a regular cross-sectional country growth relapse adds different proportions of export fixation to the fundamental growth condition and finds that export broadening advances economic growth These discoveries are hearty to distinctive model details In an original paper, Imbs and Wacziarg (2013) in light of home grown creation and work information explore the connection between home grown sectored fixation and per capita pay designs across nations They track down a U-melded example whereby nations in their beginning phases of improvement broaden creation and practice at higher pay levels This example is vigorous across various

meanings of their sectored focus van able and furthermore across various model determinations

Agosin (2017) and Agosin and Bravo Ortega (2007) show these interest revelations with exports of Chilean wines Domestic creation of Chilean wines returns to the seventeenth century however just from the mid1980s did a few business visionaries produce wines to the inclinations of unfamiliar shoppers by presenting better unfamiliar creation procedures

The disclosure of this new export opportunity made wines one of the principle export items in Chile Hausmann, Hwang, and Rodrik (2006) foster a marker (EXPY) that actions the efficiency level related with a nation's export bushel This action is fundamentally decidedly influencing economic growth all in all, nations that produce high-usefulness merchandise appreciate quicker growth than nations with lower-usefulness merchandise The creators fostered a model dependent on the expense revelation measure that upholds their experimental discoveries The key is that the exchange of assets from lower-efficiency to higher efficiency products with the presence of versatile interest of these merchandise in export markets creates higher economic growth Countries are what they export

Raju Guntukula(2014) The connection between exports, imports and economic growth in India has been examined by an enormous number of observational investigations in the new past. Be that as it may, this paper inspects the connection between exports, imports and economic growth in a neglected way. The examination utilizes month to month dataset interestingly. Johansen's Cojoining and Granger causality tests were utilized in the observational examination, utilizing Augmented Dickey Fuller (ADF) and Dickey Fuller (DF) tests. The current examination covers information of 12 years' time span from April 2005 to March 2017. The factors utilized for the investigation are of I (1) for example first request of contrast implies that they are fixed at first request distinction. The Johansen and Juselius Cointegration test was utilized to decide the presence of a cointegration vector in the factors. Both the 'Follow and Max-Eigen' values determined cointegration at 5% degree of importance, indicating that the factors have a since a long time ago run relationship.

RESEARCH METHODOLOGY

Pattern and Growth of GDP in India

India is a non-industrial nation The economy has three sectors viz essential sector, auxiliary sector and tertiary sector or service sector The financial change measure gets huge changes the organization of sector-wise yield in the Indian economy One of the main sectors of the Indian economy is the Indian Services sector While the

commitment of agriculture sector is continuously declining and, the growth of businesses isn't huge cross country transformation in service-related exercises has involved the predominant situation in lifting up the economy

Pattern of GDP

Gross domestic product creates from three sectors Primary Sector (PS), Secondary Sector (SS) and Tertiary Sector (TS) The Primary sector incorporates agriculture, ranger service and fishing, while at the same time fabricating, development, mining and quarrying, power, gas and water supply are thought about in optional sector and tertiary sector or service sector incorporates exchange, lodgings and cafés railroads, other vehicle and capacity, correspondence (Post, Telecom), banking, protection, residences, land, business services, policy management; safeguard, individual services, local area services, different services. Our assessments (Table1) uncover that the commitment of these sectors in GDP has been changing during 1980/81-2005/06. The portion of PS has consistently diminished from 37.92% in 1980-81 to 31.37% in 1990-91 to 23.90% in 2000-01 and to 19.66% in 2005 06. Then again, the portions of SS and TS have expanded during this period under investigation. The offers are individually: 24.04% and 38.04% in 1980-81, 25.92% and 42.71% in 1990-91, 25.79% and 50.31% in 2000-01, and 26.22% and 54.11% in 2005-06. Accordingly we see that the TS plays had a prevailing influence in the Indian economy at the expense of the PS during the post change time frame.

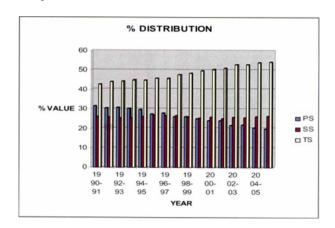


Figure 1: Percentage Distribution of GDP among sectors during 1990/91-2005/06.

For estimation of trend annual compound growth rate we use the exponential equation as:

$$Y_t = a^* e^{bt}$$
(1)

where a and b are two constants.

t is time period and measured in year.

Y is the relevant variable (exports or imports)

By taking logarithm on both sides of equation (1) this can be linearized as:

$$Log Y_1 = Log a + bt. Log e = A + bt - (2)$$

where A = log a

Presently the pattern yearly accumulate growth pace of Y acquired from condition (4.2) as q=d(log Yt)/dt = b, which is autonomous of time So b is the yearly build growth rate Now b demonstrates the growth rate inasmuch as time becomes ceaseless in condition (3.1) or (3.2) But in assessment, discrete time series information are taken So to stay away from error a slight change will be needed for discrete case, the growth rate (g) is determined as

Let the values of Y, for t=1,2

T be Y₁, Y₂

 Y_t

Then

$$Y_1 = Y_0 + Y_0g = Y_0 (1+g)$$

$$Y_2 = Y_1 + Y_1g = Y_0 (1+g)^2$$

$$Y_T = Y_0 (1+g)^T$$

In general

$$Y_t = Y_0 (1+g)^t$$
(3)

Now taking the logarithm in both sides of equation (4.3) we have,

$$\text{Log } Y_t = \log Y_0 + t \log (1+g)$$

= A+ b* t(4)

Where log $Y_o = A$ (Constant) and Log $(1+g) = b^*$ (Constant)

Equations (4.2) & (4.4) though look similar, but b and b* are not same

$$b^* = \log (1+g)$$

So from this we can calculate the growth rate as

$$g = e^{b^*} -1$$
(5)

The log-direct time pattern (condition (4)) has been all through fitted utilizing the technique for least squares and from this fitted pattern we have assessed the pattern yearly growth rates utilizing

equation (5) So the subsequent growth rate did not depend on the underlying and terminal qualities (Yo and YT) rather it depends on every one of the upsides of time series through the most un-square fitting of the time pattern The assessed pattern growth rates are measurably huge

DATA ANALYSIS

Economic Reforms and Agriculture Exports in India

Export of any economy can be characterized as the measure of labor and products that can be shipped from one country to different nations on the planet in an authentic way India is one of the important popularity based nations in SAARC Liberalization measure began in India in 1991 In India the example of export exchange during 1950-60 was set apart by two principle drifts (a) Among items which were straightforwardly or generally dependent on agrarian production like tea, cotton materials, jute makes, stows away and skins, flavors and tobacco, exports didn't develop the entire, (b) critical increments were accomplished in the exports of new makes and of products like iron mineral, yet these were not adequate to counterbalance the decrease in the conventional exports

Pattern and Growth Of Exports Agriculture Vs Non Agriculture Exports

India's export bin comprises of two overlays (a) Agricultural merchandise exports and (b) Non Agricultural products exports Before financial changes greatest export share was contributed by agrarian sector After monetary progression and globalization the portion of rural exports has diminished radically in all creating economies because of presentation of Agreement on Agriculture (AOA) in Uruguay round of exchange arrangement and presentation of WTO Likewise, the portion of rural exports in India has additionally been diminished during 1990/91-2006/07

Our assessments (Table 1) uncover that the portion of rural exports has diminished radically from 25 80% in 1990/91 to 17 40% in 2000/01 and to 15 10% in 2006/07 In contrasted with this the portion of nonfarming exports has expanded significantly from 74 20% in 1990/91 to 83 90% in 2000/01 and to 84 90% in 2006/07 The portion of horticultural and nonagrarian exports of India during 1990/91-2006/07 can be addressed graphically by utilizing vertical bar chart (figure 1) and line outline (figure 2) In this two figure numbers 1-17 demonstrate year 1990-91 to 2006/07 From these two diagrams additionally plainly the nonagriculture export has pursued an expanding direction and rural exports have pursued a diminishing direction So estimated ought to be taken to build the portion of rural exports by expanding the excess production of rural sector during the change time frames

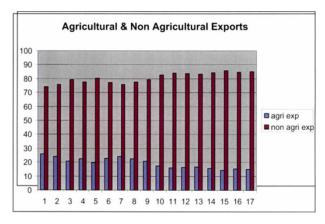


Figure-2: Agricultural and Non-Agricultural Exports

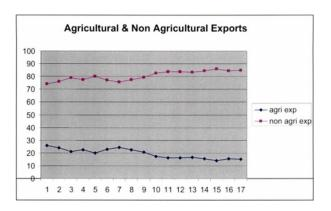


Figure-3: Line Diagram of Agricultural and Non-Agricultural Exports

Export Demand Function

We previously talked about the export seriousness of Indian exports particularly horticultural exports during the change time frames Now we are to investigate export request work According to Marshallian law of interest, request of any item is a component of cost of that product under ceteris paribus supposition Likewise, export of any ware is an element of cost of that exportable ware So we can compose the capacity as

Exportable goods =
$$f$$
 (Export price) ----- (1)

Henceforth the idea of value flexibility of export emerges which gives level of responsiveness of export of any ware because of unit change in cost of that item This versatility can be gotten by utilizing following log-log regiession model

Log (Exportable item) =
$$\alpha + \beta$$
 Log (Exportable price) ----- (2)

The assessed worth of $\mbox{\ensuremath{\ensuremath{\mathbb{G}}}}$ gives the value versatility of exports If $\mbox{\ensuremath{\ensuremath{\mathbb{G}}}}$ >1 then it suggests flexible interest of export and B <I demonstrates inelastic interest of export We have assessed this value flexibility of exports utilizing OLS method dependent on nine agrarian items The wares are espresso, tea and mate, oil cakes, tobacco, cashew karnel, flavors,

sugar and molasses, crude cotton and rice Our evaluations uncover that value versatile ties of exports are positive for all wares aside from crude cotton during 1990/91-2006/07

The assessed worth of value versatility of export of crude cotton is negative (- 0 69) which is not as much as solidarity Among different items the upsides of value flexibility of exports are more noteworthy than solidarity for espresso (1 49), tea and mate (1 01), tobacco (1 37), cashew piece (1 57), zest (1 65), sugar and molasses (1 49) and rice (1 32) during the period under examination These wares are versatile products with regards to outer front Thus we see that India's agrarian exportable merchandise are an ever increasing number of cutthroat merchandise which have brought about more unfamiliar profit because of execution of the opening up the tradable products in the outside market

Table 1: Percentage Distribution of India's Exports during 1990/91-2006/07 (1993/94 base period)

Years	Agriculture	Non agriculture
1990-91	25 80	74 20
1991-92	24 10	75 90
1992-93	20 90	79 10
1993-94	22 50	77 50
1994-95	19 80	80 20
1995-96	22 90	77 10
1996-97	24 30	75 70
1997-98	22 50	77 50
1998-99	20 80	79 20
1999-00	17 40	82 60
2000-01	16 10	83 90
2001-02	16 40	83 60
2002-03	16 60	83 40
2003-04	15 50	84 50
2004-05	14 20	85 80
2005-06	15 40	84 60
2006-07	15 10	84 90

Source Economic Survey, Govt. of India

Table 2: Annual Compound Trend Growth Rates of Indian Export during 1990/91-2006/07

Time	1990-91 to 2006-07	1990-91 to 2000-01	2000-01 to 2006-07
Agricultural Export	10 84	14 11	12 86
Non-Agricultural Export	196	22 38	19 96
overall export	18 41	21 16	19 12

Source Same as Table.1

CONCLUSION

India is a generally shut economy This little size of outer sector has included financial expert to limit the job of worldwide exchange the monetary growth cycle of the nation Export of an economy is an important instrument of financial advancement After Independence India was set apart as essential product exporting nation But in later period

particularly after Liberalization it is known as assembling merchandise exporting country Since 1991, Indian economy has been consistently going through uncommon monetary changes These changes have brought about the shift from internal arranged approach of the past to an outward looking The export-drove growth speculation (ELGH) hypothesizes that export development is one of the fundamental determinants of growth It holds that the general growth of nations can be created not just by expanding the measures of work and capital inside the economy, yet additionally by extending exports According to its supporters, exports can proceed as an "motor of growth" The phenomenal exhibition of the East and South East Asian nations during 1990 to 2007-08 can't be examined disregarding the association between the export arranged strategies and monetary growth. The shift from customary import replacement approaches to export arranged strategies in these nations has long haul strategy suggestions for large numbers of the agricultural nations remembering India For the Newly Industrialized Economies from East and South East Asia, the overall macroeconomic approaches just as specific export advancement approaches worked with the high export and financial growth The interaction of monetary improvement is regularly a cycle of primary change where nations move from creating "poor-country merchandise" to "rich-country products " Export enhancement assumes an important part in this cycle We likewise give strong exact proof of a constructive outcome of export expansion on per capita pay growth The cycle of financial improvement is as an interaction of underlying change where nations move from delivering "poormerchandise" "rich-country country to merchandise"

REFERENCES

- [1] Adhikar, C K Kırkpartick and J Weiss (eds), Industrial and Trade Policy Reform in Developing Countries, Manchester Manchester University Press
- [2] Afxentiou, P C, and A Serletis (2013), "Exports and GNP Causality in the Industrial Countries 1950-1985', Kyklos, 44(2) pp. 167-79
- [3] Alagh, Y K (2015) "Agricultural Trade and Sustainable Development", IJAE, Vol 54, No 1, 1999.
- [4] Anwer, M S, and R K Sampath (2016), "Exports and Economic Growth', Indian Economic Journal, 47 (3) pp. 79-88
- [5] Babu, S R (2016) India's Foreign Trade-Some Trends, Chugh Pub, Allahabad
- [6] Bahmani-Oskoee, M and J Alse (2014), "Export Growth and Economic Growth An

Journal of Advances and Scholarly Researches in Allied Education Vol. 15, Issue No. 7, September-2018, ISSN 2230-7540

- Application of Cointegration and Error-Correction Modelling', Journal of Development Areas, Vol. 27, pp. 535-542
- [7] Chanda, A. (2015), "The Influence of Capital Controls on Long-Run Growth: Where and How Much?" Working Paper, North Carolina State University
- [8] Darrat, A.F. (2014). 'Are Exports An Engine of Growth? Another Look at the Evidence.' Applied Economics I 9, 2 pp. 77-83.
- [9] Economic Survey, Government of India, different issues Empirical Evidence from Newly Industrialised Countries, Journal of Development Economics, 28(1), pp. 265-276
- [10] Fuller, W A (2016), Introduction to Statistical Time Series, John Wiley & Sons, New York
- [11] Ghatak, A. (2018). 'Vector Autoregression Modeling and Forecasting Growth of South Korea.' Journal of Applied Statistics,.
- [12] Hamilton, J.D. (2019). "Time Series Analysis", Princeton University Press, Princeton, New Jersey.
- [13] Hamming, R.W. (1973). Numerical Methods for Scientists and Engineers, second edition, Dover Publications, Inc., New York.

Corresponding Author

Apurba Barman*

Economics